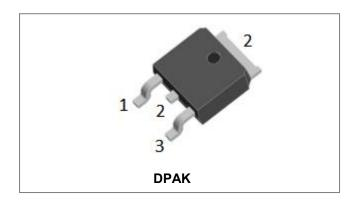


Technical Data Data Sheet N1657, Rev. A





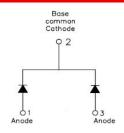
SDURD2020CT ULTRAFAST RECTIFIER



Applications

- Antiparallel diode for high frequency switching devices
- Anti saturation diode
- Snubber diode
- Free wheeling diode in converters and motor control circuits
- Rectifiers in switch mode power supplies (SMPS)
- Inductive heating and melting
- Uninterruptible power supplies (UPS)
- Ultrasonic cleaners and welders

Circuit Diagram



Features

- Ultra-Fast switching
- High current capability
- Low reverse leakage current
- High surge current capability
- This is a Pb free device
- All SMC parts are traceable to the wafer lot
- Additional testing can be offered upon request

Maximum Ratings:

Characteristics	Symbol	Condition	Max.	Units
Peak Repetitive Reverse Voltage Working Peak Reverse Voltage DC Blocking Voltage	V _{RRM} V _{RWM} V _R	-	200	V
Average Rectified Forward Current	I _{F (AV)}	50% duty cycle @Tc=105°C, rectangular wave form	10(Per Leg) 20(Per Device)	Α
Peak One Cycle Non-Repetitive Surge Current(Per Leg)	I _{FSM}	8.3ms, Half Sine pulse	80	A

Electrical Characteristics:

Characteristics	Symbol Condition		Тур.	Max.	Units
Forward Voltage Drop	V_{F1}	@ 10A, Pulse, T _J = 25℃	0.98	1.2	V
(Per Leg)*	V_{F2}	@ 10A, Pulse, T _J = 125°C	0.94	1.1	V
Reverse Current	I _{R1}	@V _R = rated V _R , T _J = 25℃	0.05	5	μA
(Per Leg)*	I _{R2}	@V _R = rated V _R , T _J = 125℃	30	500	μA
Reverse Recovery Time(Per Leg)	t _{rr}	I_{rr} I_F =500mA, I_R =1A,and I_m =250mA 30 35		35	ns

^{*} Pulse width < 300 μs, duty cycle < 2%

- China Germany Korea Singapore United States
 - http://www.smc-diodes.com
 sales@ smc-diodes.com



Technical Data Data Sheet N1657, Rev. A

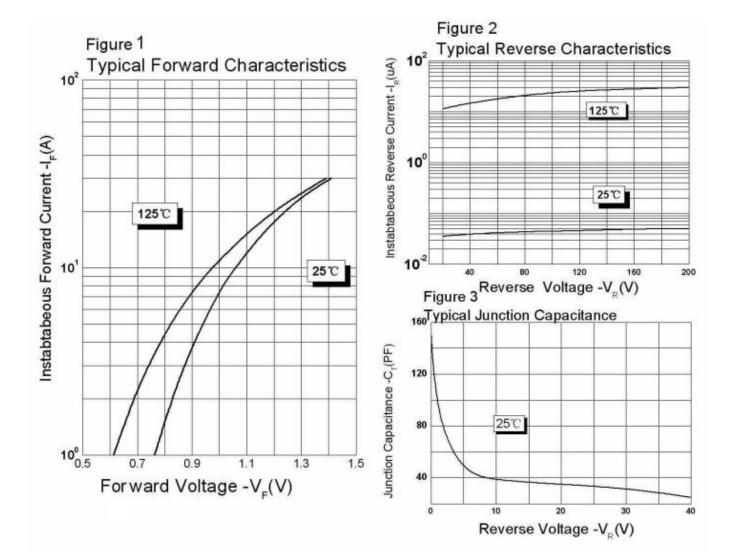




Thermal-Mechanical Specifications:

Characteristics	Symbol	Condition	Specification	Units
Junction Temperature	TJ	-	-55 to +150	°C
Storage Temperature	T _{stg}	-	-55 to +150	°C
Typical Thermal Resistance Junction to Case	R _θ Jc	DC operation	3.5	°C/W
Approximate Weight	wt	-	0.39	g
Case Style	DPAK			

Ratings and Characteristics Curves



[•] China - Germany - Korea - Singapore - United States •

[•] http://www.smc-diodes.com - sales@ smc-diodes.com •

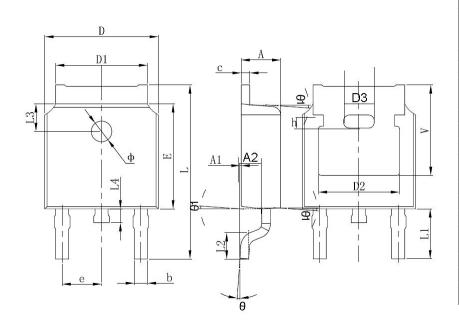


Technical Data Data Sheet N1657, Rev. A





Mechanical Dimensions DPAK



CVMPOL	Millimeters		Inches		
SYMBOL	Min.	Max.	Min.	Max.	
Α	2.20	2.40	0.087	0.094	
A1	0.00	0.127	0.000	0.005	
b	0.66	0.86	0.026	0.034	
С	0.46	0.60	0.018	0.024	
D	6.50	6.70	0.256	0.264	
D1	5.13	5.46	0.202	0.215	
D2	4.83 REF.		0.190 REF.		
Е	6.00	6.20	0.236	0.244	
е	2.186	2.386	0.086	0.094	
L	9.70	10.40	0.381	0.409	
L1	2.90 REF.		0.144 REF.		
L2	1.40	1.70	0.055	0.067	
L3	1.60 REF.		0.063 REF.		
L4	0.60	1.00	0.024	0.039	
Ф	1.10	1.30	0.043	0.051	
Θ	0°	8°	0°	8°	
h	0.00	0.30	0.000	0.012	
V	5.35 REF.		0.211	REF.	

Ordering Information

Device	Package	Shipping	
SDURD2020CT	DPAK (Pb-Free)	2500pcs / reel	

For information on tape and reel specifications, including part orientation and tape sizes, please refer to our tape and reel Packaging specification.

Marking Diagram



Where XXXXX is YYWWL

 SDUR
 = Device Type

 D
 = Package type

 20
 = Forward Current (20A)

 20
 = Reverse Voltage (200V)

 CT
 = Configuration

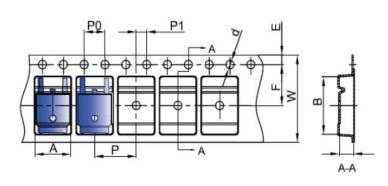
 SSG
 = SSG

YY = Year WW = Week L = Lot Number

Cautions: Molding resin

EDOXV resin UL:94V-0

Carrier Tape Specification DPAK



SYMBOL	Millimeters		
	Min.	Max.	
Α	6.80	7.00	
В	10.40	10.60	
С	2.60	2.80	
d	Ф1.45	Ф1.65	
E	1.65	1.85	
F	7.40	7.60	
P0	3.90	4.10	
Р	7.90	8.10	
P1	1.90	2.10	
W	15.90	16.30	

- China Germany Korea Singapore United States
 - http://www.smc-diodes.com sales@ smc-diodes.com •

SDURD2020CT



Technical Data Data Sheet N1657, Rev. A





DISCLAIMER:

- 1- The information given herein, including the specifications and dimensions, is subject to change without prior notice to improve product characteristics. Before ordering, purchasers are advised to contact the SMC Sangdest Microelectronics (Nanjing) Co., Ltd sales department for the latest version of the datasheet(s).
- 2- In cases where extremely high reliability is required (such as use in nuclear power control, aerospace and aviation, traffic equipment, medical equipment, and safety equipment), safety should be ensured by using semiconductor devices that feature assured safety or by means of users' fail-safe precautions or other arrangement.
- 3- In no event shall SMC Sangdest Microelectronics (Nanjing) Co., Ltd be liable for any damages that may result from an accident or any other cause during operation of the user's units according to the datasheet(s). SMC Sangdest Microelectronics (Nanjing) Co., Ltd assumes no responsibility for any intellectual property claims or any other problems that may result from applications of information, products or circuits described in the datasheets.
- 4- In no event shall SMC Sangdest Microelectronics (Nanjing) Co., Ltd be liable for any failure in a semiconductor device or any secondary damage resulting from use at a value exceeding the absolute maximum rating.
- 5- No license is granted by the datasheet(s) under any patents or other rights of any third party or SMC Sangdest Microelectronics (Nanjing) Co., Ltd.
- 6- The datasheet(s) may not be reproduced or duplicated, in any form, in whole or part, without the expressed written permission of SMC Sangdest Microelectronics (Nanjing) Co., Ltd.
- 7- The products (technologies) described in the datasheet(s) are not to be provided to any party whose purpose in their application will hinder maintenance of international peace and safety nor are they to be applied to that purpose by their direct purchasers or any third party. When exporting these products (technologies), the necessary procedures are to be taken in accordance with related laws and regulations..